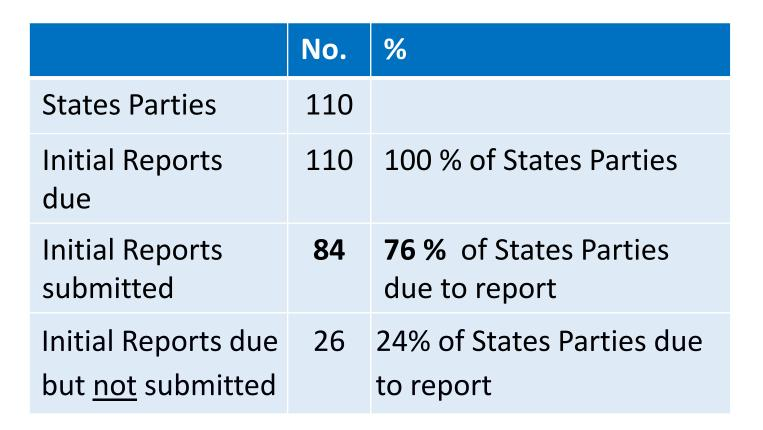


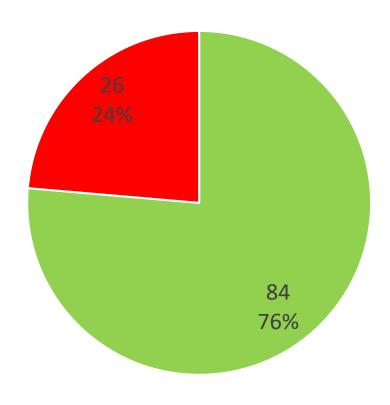
Arms Trade Treaty: Status of Reporting

Initial reports

Global statistics







- States Parties that should have submitted an IR and DID
- States Parties that should have submitted an IR and DID NOT

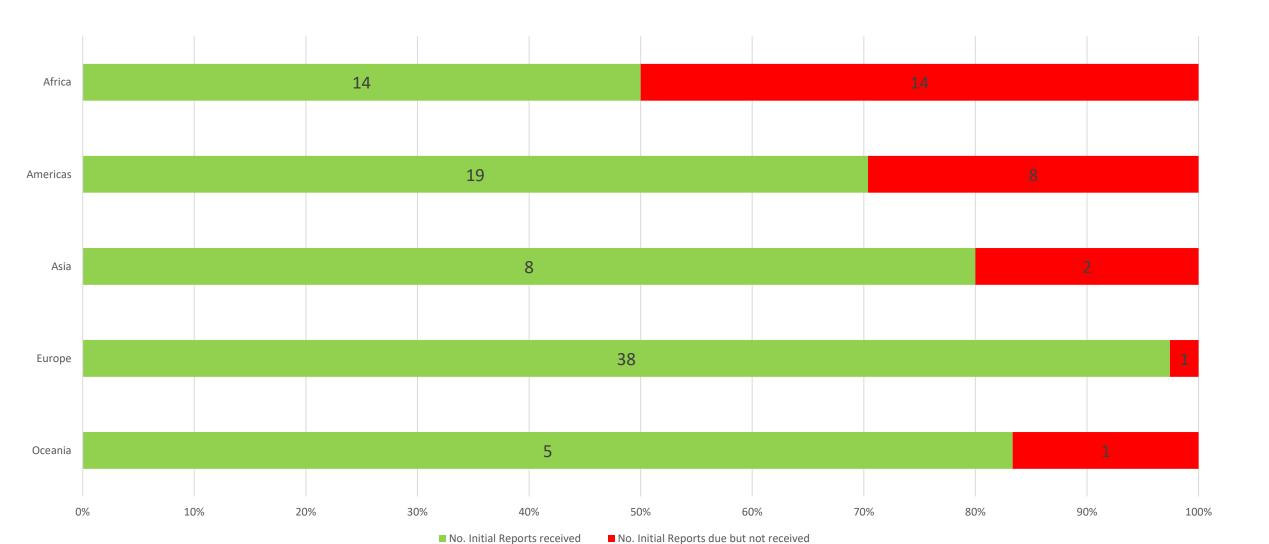
Initial reportsGlobal statistics (cont.)



	No.	%
Initial Reports not made public	20	24% of Initial Reports submitted
Initial Reports submitted on time	42	50% of Initial Reports submitted
Format of reports	71	85% use endorsed reporting template
No. of updated Initial Reports	6	

Initial reportsRegional statistics





Annual reports

Global statistics

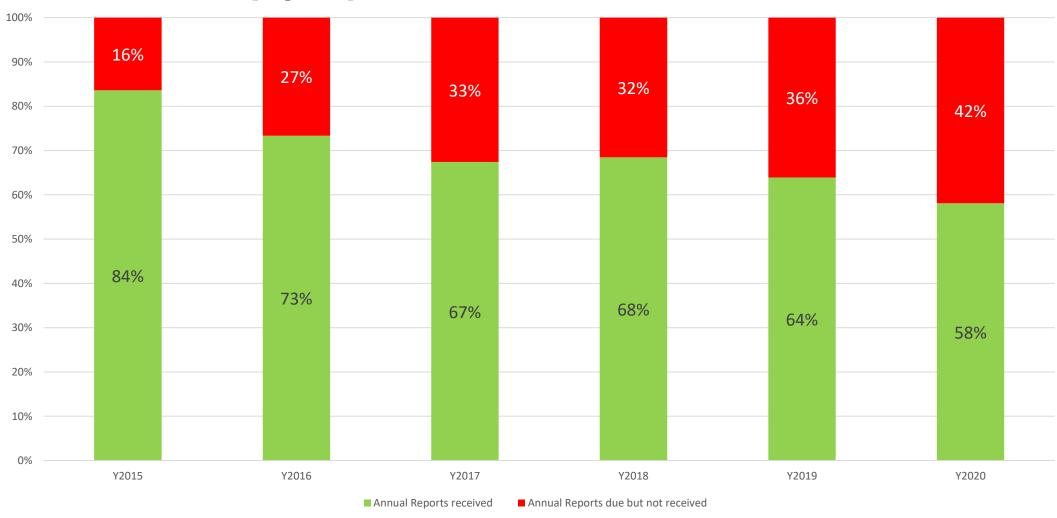


1	2	3	4	5	6	7
Year	Annual Reports due	Annual Reports submitted (and due)	Annual Reports submitted (and not due)	Annual Reports due but <u>not</u> submitted	Annual Reports not made public	Annual Reports submitted on time (< 7 days of 31 May deadline)
2015	61	51 (84%)	3	10 (16%)	2 (4%)*	30 (59%)*
2016	75	55 (73%)	1	20 (27%)	4 (7%)*	31 (56%)*
2017	89	60 (67%)		29 (33%)	5 (8%)	37 (62%)
2018	92	63 (68%)	1	29 (32%)	11 (17%)*	46 (73%)*
2019	97	62 (64%)	1	35 (36%)	14 (23%)*	37 (60%)*
2020	105	61 (58%)		44 (42%)	19 (31%)	46 (76%)

^{*} Of Annual Reports due and submitted

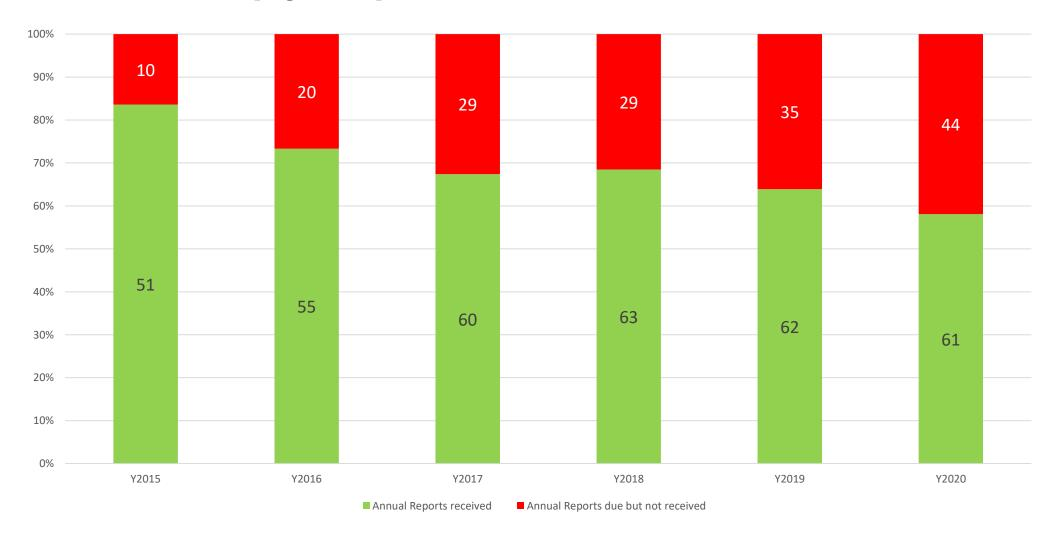


Global statistics (by %)



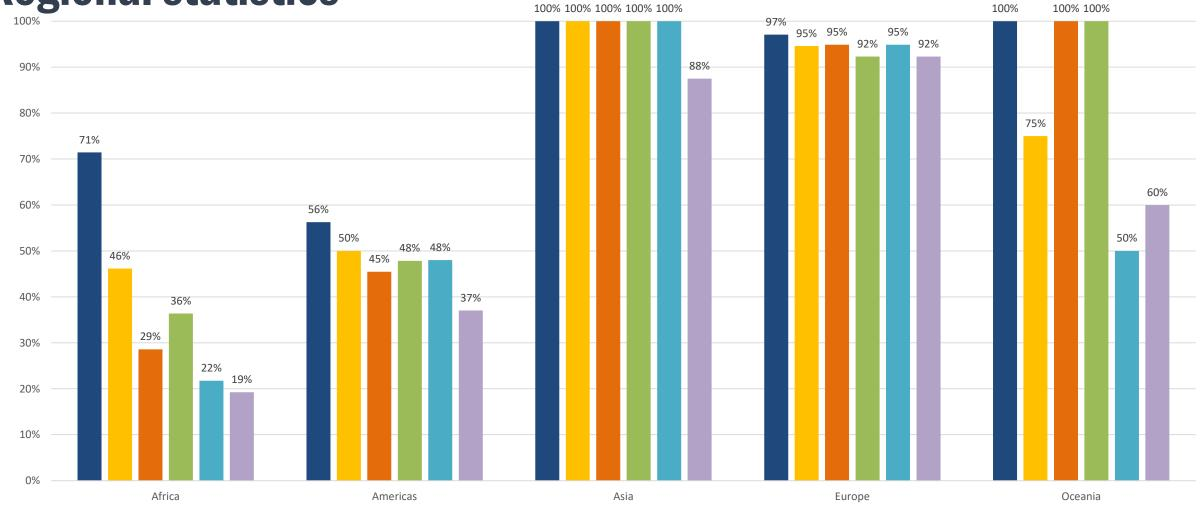


Global statistics (by no.)

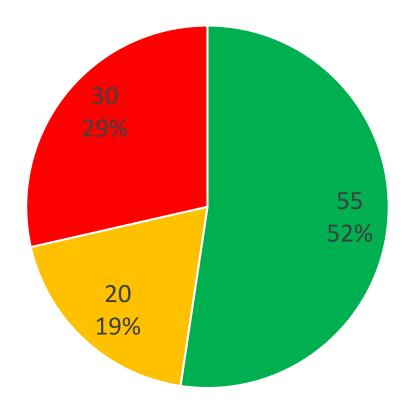




Regional statistics



Full, partial and non-submission rates



- All Annual Reports submitted
- Some Annual Reports submitted
- No Annual Reports submitted

